Milano RDCVPW780

Installation Guide

Contents

Safety Information Page - 2

Installation Page - 2

Guarantee Information Page - 4

Recycling & Disposal Page - 4

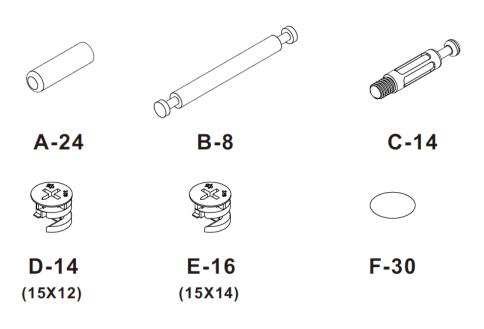
Please read carefully...

Check the product for defects before installing.

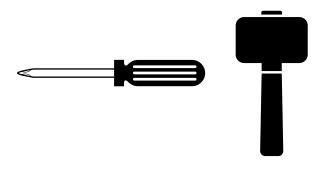
Ensure all parts are present before you begin installation.

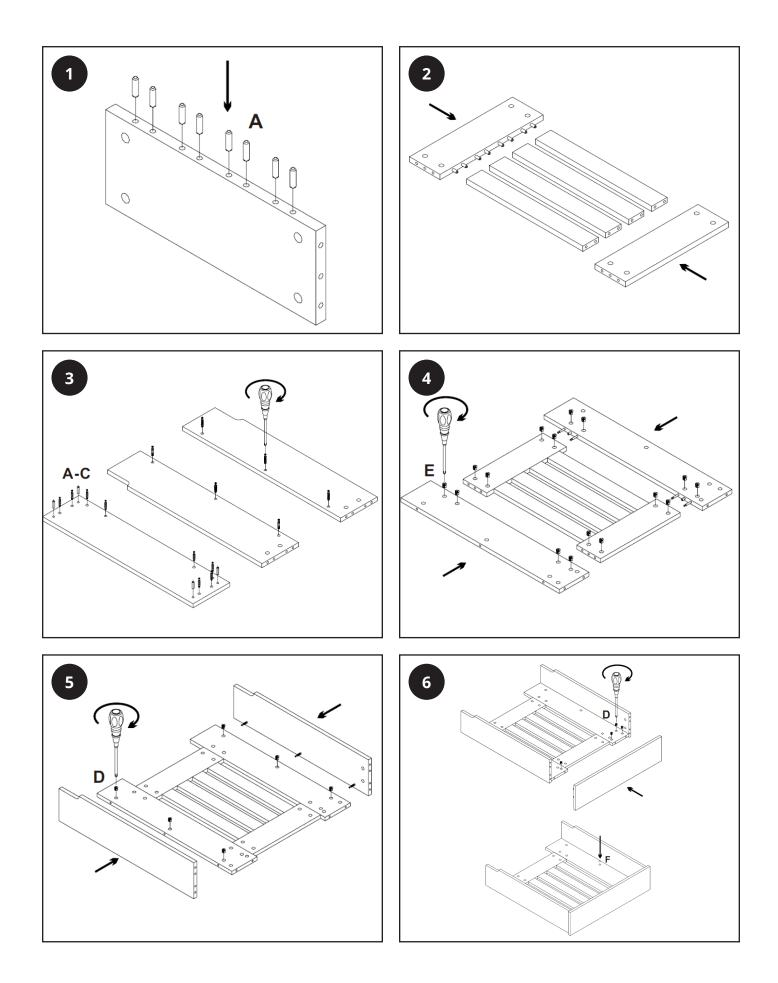
Installation

Parts needed:



Tools required for installing:





- To find the specific guarantee for your product please refer to the website.
- The guarantee starts from the date of purchase.
- The guarantee covers you against issues caused as a result of manufacturing related issues, it does not apply to issues that
- are found to be a result of poor installation.
- Labour costs for installation of the Product are not covered under this warranty.

Aftercare

Clean any marks with a soft dry cloth. DO NOT use abrasive or acidic cleaners, if you are unsure, please contact us first.

Recycling & Disposal

Please recycle / dispose of this product in accordance with your local council / government guidelines.

Contact Us

Milano	
Unit 1&2	
Dawson court	
Burnley	
BB11 5UB	