



Decorative Walls, Ceilings & Floors

Why choose our interior panels?

Our high quality range of interior decorative wall, ceiling and floor finishes offer superior durability making them ideal for bathrooms, wet rooms and shower enclosures.

Whether you want to create a calm, relaxing space or opt for a more dramatic contemporary effect, you're sure to find the right look with Interior Panel Systems.

Available in a variety of sizes, our panels can be up to 50% faster, and therefore more economical to install than traditional tiles. Fitting is quick and easy without the need for grout, giving a seamless finish and removing risk of mould formation.

The easy DIY alternative to tiling.





AquaBord T&G

Tongue & Groove Wall Panel Range

The AquaBord T&G panel range combines luxurious effects with elegant designs, provides a highly durable and functional alternative to marble, stone or contemporary tiles.



With tongue and groove joints and a standard width of 1000mm, AquaBord T&G offers quick and easy groutfree installation with no visible screws or nails, making them the ideal choice for shower enclosures and wet rooms.

Available in a wide variety of colour and pattern options, AquaBord T&G panels enable you to create striking visual effects that will transform your bathroom.

Panel Specification

1m 2.4m Each panel is 1 metre wide, 2.4 metres long and 10mm thick.

Panels are lightweight uPVC with a watertight tongue and groove joint. Panels should be fixed to a flat, solid surface using high-grab adhesive, 2 per panel.







A comprehensive range of trims is available in a wide range of colours and finishes. Please see back cover.

AquaBord Laminate

Wall Panel Range



The AquaBord Laminate range features a high pressure decorative laminate finish bonded to a water-resistant core providing a lightweight but extremely tough and hard wearing panel.

Offering superior quality combined with a supersmooth scratch-resistant finish and outstanding durability, AquaBord Laminate is a practical and tactile alternative to tiles.

As with AquaBord T&G, AquaBord Laminate provides quick and easy groutfree installation with the additional benefit of a wider panel - ideal for panelling of shower enclosures.

Panel Specification



Each panel is 1.2 metres wide, 2.4 metres long and 10mm thick.

Panels are lightweight requiring a joint trim. Panels should be fixed to a flat, solid surface using high-grab adhesive, 2 per panel.





ProClad

Professional Wall Panel Range


The **ProClad** range offers a unique finish for a broad range of applications, from bathrooms and wet rooms, to beautiful feature walls and kitchen splashbacks.

Made from solid uPVC, **ProClad** panels are extremely durable with high impact-resistance (if fitted to a solid substrate) and provide grout-free installation, creating a hygienic, easy to maintain environment. Colour coordinated trims and silicone are available for all options for the finishing touch.

Panel Specification

Panels are 1.22 metres wide, 2.44 metres long and 2.5mm thick and should be fixed to a flat, solid surface using high-grab adhesive, 2 per panel.










Narrow Tongue & Groove Wall & Ceiling Panel Range

The AquaClad range features a wide choice of contemporary colours and patterns enabling you to create striking visual effects making your home as individual as you are.

AquaClad panels are 250mm wide, available in 2.6m or 3m all our products, AquaClad wall and ceiling panels are quick and easy to install providing a seamless professional finish.



Highlights

Sparkle

AquaWall

Tile-Effect Wall Panel Range

The **AquaWall** range features an authentic built-in grout line providing a genuine tile look and feel, without the fuss of mouldy or crumbling grout.

AquaWall tiles are made from completely solid, colour-fast, UV-resistant PVC and feature tongue and groove joints to all 4 sides to ensure 100% waterproofing.





Each pack contains 8 tiles 375mm by 650mm and 5mm thick. Tiles should be fixed to a flat, solid surface using high-grab adhesive.



Mystic Dark Grey



Polished Clear Concrete



Cloudy White



Ecru

AquaFloor

Natural-Look Flooring Range

The **AquaFloor** range is specifically designed for bathroom floors where the regular contact with water often prevents the use of traditional laminate flooring. Using the same easy fit interlocking system as traditional laminate flooring, but manufactured from waterproof polymers instead of MDF, AquaFloor gives the desired effect without the worry!

Available in two formats, tiles and planks, AquaFloor offers nine natural-look stone or wood effects that provide a durable, long-lasting and luxurious floor covering for both domestic and commercial applications.

Featuring 'angle-loc' glue-less installation, each tile or plank incorporates a coloured micro bevel on all four sides to further enhance the natural look.

AquaFloor offers a 'Lifetime' wear warranty for domestic applications and a '10 year' warranty for commercial applications.





Walnut



Milano



Roma




Warm Ash



Salvador

Each pack contains 10 planks 1220mm long by 150mm wide, providing 1.83m² floor coverage.






Olympia*





Slate Black**





Slate Bronze**



Slate Grey**



Slate Beige**

- * Packs contain 7 tiles 655mm by 324mm, providing 1.49m² floor coverage.
- ** Packs contain 12 tiles 600mm by 300mm, providing 2.16m² floor coverage.

Finishing Trims

AguaBord T&G and AguaBord Laminate PVC & Aluminium Trims



2 Part Internal Corner Trim





2 Part Joint Trim 2 Part Edge Trim



External Corner

AquaWall Aluminium Trims



Edge Trim



External / Internal Corner Trim

Chrome-Effect Aluminium Profiles



Internal Corner



Joint Trim



Edge Trim



Curved External Corner Trim



All trims available in white, black, cream or coral.

External Corner Trim

AquaClad PVC Trims



Internal Corner



1 Part Joint Trim 1 Part Edge Trim

Skirting





External Corner



2 Part Wall / Ceiling Cove Trim

ProClad PVC Trims



Curved Internal



2 Part Joint Trim 2 Part Edge Trim



External Corner

2 Part Trims - only visible component coloured.

Cladseal

Quadrant Trim



Cladseal is a bath and shower tray sealing system used in conjunction with AquaBord T&G and AquaClad, combining a rigid PVC strip with sanitary silicone.

Panseal



Panseal works in the same way as the Cladseal profile, but with the silicone also applied to the area where the AquaBord Laminate panel sits, ensuring the core of the panel is fully protected.

Sealux



The Sealux profile is suitable for our ProClad panels, as it accepts a thinner profile of board. As with Cladseal, the silicone is concealed and protected inside the trim.

Product	AquaBord T&G	AquaBord Laminate	ProClad	AquaClad	AquaWall
Application	Walls	Walls	Walls	Walls & Ceilings	Walls
Size (w x h)	1200 x 2400 mm	1200 x 2400 mm	1220 x 2440 mm	250 x 2700 mm	650 x 375 mm
Thickness	10 mm	10 mm	2.5 mm	8 or 10 mm	5 mm
Solid / Hollow	Hollow	Solid Foam Core	Solid	Hollow	Solid
Tongue & Groove	Yes	No	No	Yes	Yes
Separate Joint Trim	No	Yes	Yes	No	No
Scratch Resistance	Good	Very High	High	Good	Good



Interior Panel Systems Limited

The easy DIY alternative to tiling. Google 'Trust IPSL' and see what others say about us on Trustpilot.

Why not come and see our showroom: Unit 1, Shepcote Business Park, Europa Drive, Sheffield, S9 1XT or call, click or visit:

T: 0114 279 9188 | E: info@ipsluk.co.uk | www.interiorpanelsystems.co.uk